INSTALLATION GUIDE FOR PCGAB5031MBK


SAFETY INFORMATION

Please read and understand this entire manual before attempting to assemble, install or operate the product. WARNING

RISK OF ELECTRIC SHOCK - Before beginning installation, turn off electricity at the • circuit breaker box or the main fuse box.

- CAUTION
- For your safety, read instructions completely before beginning installation.
- If in doubt about electrical installation, consult a licensed electrician.

TOOLS REQUIRED

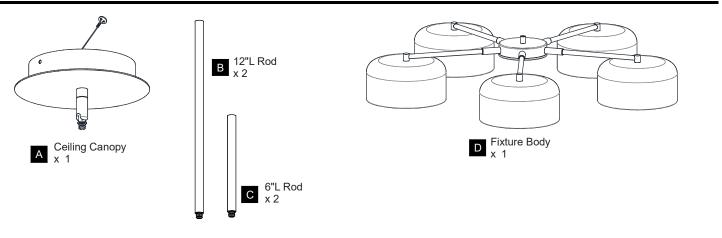


CARE AND MAINTENANCE

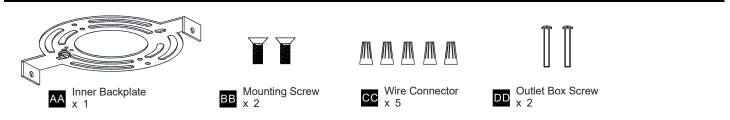
Wipe clean using soft, dry cloth or static duster. Always avoid using harsh chemicals and abrasives to clean fixture as they may damage the finish.

If you need further assistance call Quoizel Customer Care at 1-800-645-3184 (9:00am - 5:00pm EST), or visit us on-line at www.quoizel.com.

PACKAGE CONTENTS



MOUNTING HARDWARE



120Vac, 60Hz Ratings Wattage Model No.

PCGAB449MBK

Released Date: 2021-05-31

40W

INSTALLATION

