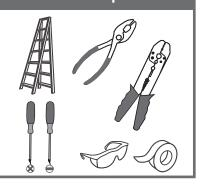
QUOIZEL.


Installation Guide

For Styles KLT8604CLED, KLT8604BNLED and KLT8604WTLED

Tools Required



Light Source



LED G9 4.5W Bulb

4BULBSREQUIRED INCLUDED

⚠ Warnings and Cautions

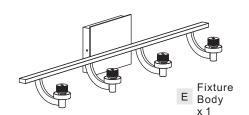
Turn off the electricity at the circuit breaker before installation. Consult a licensed electrician if in doubt about installation.

Turn off power to the fixture and allow the bulbs to cool before replacing.

Package Contents

Preparation: Identify and inspect all parts before beginning the installation.

Missing or damaged parts? Contact your original place of purchase.



F LED G9 Bulb



PARTS BAG



Mounting Screw x 2

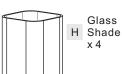


C Outlet Box Screw



Inner
B Backplate

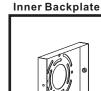
D Wire Connector



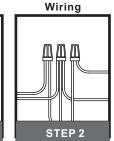
nade 4 Steel Collar



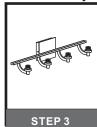
Table of Contents



STEP 1



Fixture Body



Shade & Bulb



