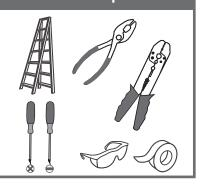
QUOIZEL.

Installation Guide

For Styles KLT8602CLED, KLT8602BNLED and KLT8602WTLED

Tools Required



Light Source



LED G9 4.5W Bulb

2 BULBS REQUIRED **INCLUDED**

$oldsymbol{\Delta}$ Warnings and Cautions

Turn off the electricity at the circuit breaker before installation. Consult a licensed electrician if in doubt about installation.

Turn off power to the fixture and allow the bulbs to cool before replacing.

Package Contents

Preparation: Identify and inspect all parts before beginning the installation.

Missing or damaged parts? Contact your original place of purchase.

PARTS BAG



Mounting x 2

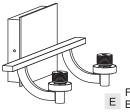


Outlet Box Screw



Inner B Backplate

D Wire Connector х3



Fixture Body x 1



G Socket Collar

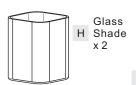




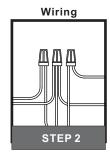


Table of **Contents**





STEP 1



Fixture Body



STEP 3

Shade & Bulb



