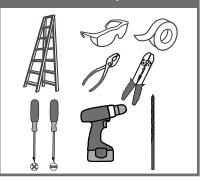
QUOIZEL.

Installation Guide For Styles KLT8605CLED, KLT8605BNLED

Tools Required



Light Source



5 BULBS REQUIRED **INCLUDED**

$oldsymbol{\Delta}$ Warnings and Cautions

Turn off the electricity at the circuit breaker before installation. Consult a licensed electrician if in doubt about installation.

Turn off power to the fixture and allow the bulbs to cool before replacing.

Package Contents

Preparation: Identify and inspect all parts before beginning the installation.

Missing or damaged parts? Contact your original place of purchase.





Inner Backplate







x 2







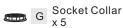
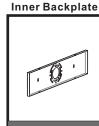








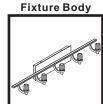
Table of **Contents**



STEP 1



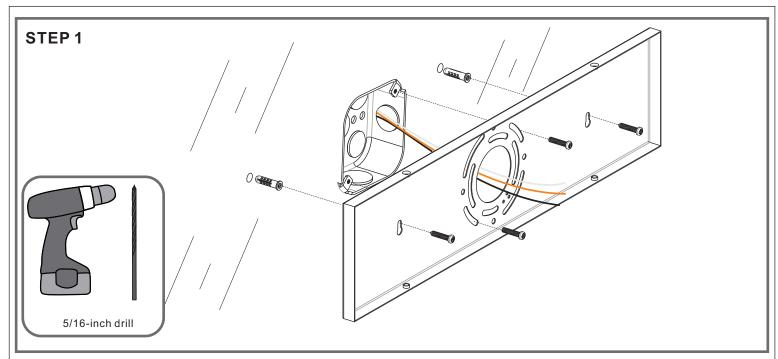
STEP 2

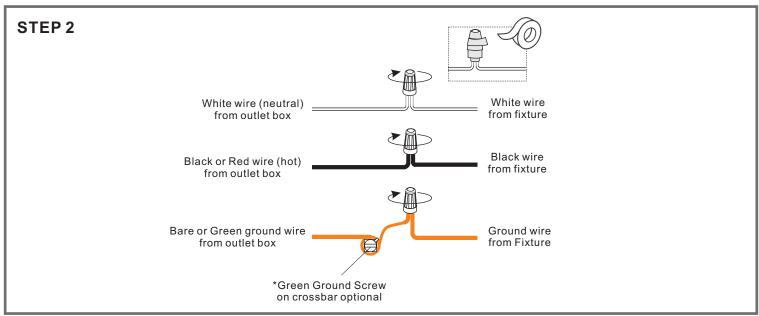


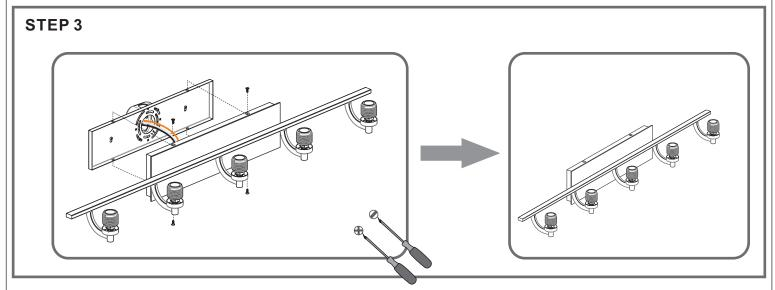
STEP 3











©2019 QuoizelInc.

visit us on-line at www.quoizel.com

