


## Installation Guide For Style SQR5005GV and SQR5005RK

## **Tools Required**





## $oldsymbol{\Delta}$ Warnings and Cautions

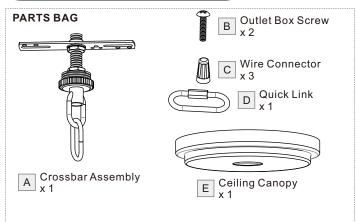
Turn off the electricity at the circuit breaker before installation. Consult a licensed electrician if in doubt about installation.

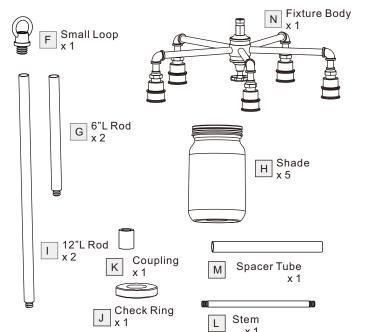
Turn off power to the fixture and allow the bulbs to cool before replacing.



**Preparation**: Identify and inspect all parts before beginning the installation.

Missing or damaged parts? Contact your original place of purchase.





## Table of **Contents**

**Fixture Body** 



Rods&Small Loop Crossbar Assembly STEP 2



